Sonora Dining Room Assembly Instructions

Made in Viet Nam

Page 1 of 2

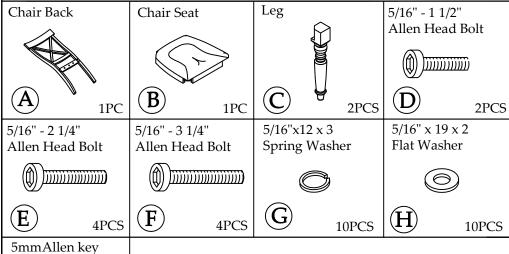
Warning:

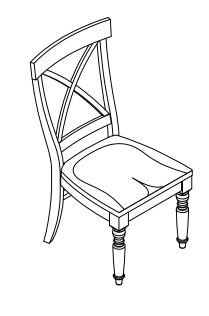
- Be sure to check all packing material carefully for small parts, which may have come loose inside the carton during shipment.

- To prevent possible scratches and damage, this furniture must be assembled on a soft

surface such as a blanket or carpet.

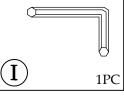
Components and Hardware List



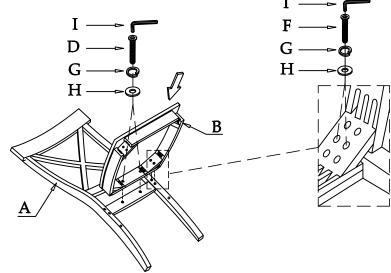


#54955 X-Back Side Chair 2in





Step 1: Do not fully tighten the bolst



Step 2: Using the Allen Key to tighten all bolts

